What is a Rain Garden?



ain gardens are where form meets function and the gutter meets the ground. Simply put, rain gardens are gardens that are specifically designed to soak up rain water, mainly from roofs, but also from driveways and patios. Rain gardens look like regular flower gardens but they are more. When it rains, a rain garden fills with a few inches of water and allows the water to slowly filter into the ground rather than running off to the storm drains. Compared to a patch of lawn, a rain garden allows about 30% more water to soak into the ground! They also add beauty to neighborhoods and provide wildlife habitat!







Choosing a Spot

Rain gardens can be designed to catch water from a roof or even a driveway. When choosing a location for your garden, pick an area that is relatively flat or that has a slight slope. Keep the following considerations in mind:



- Rain gardens are **NOT** a solution to wet areas! The garden must have good drainage so that water can soak in within 24 hours after a rainfall. This will also prevent your garden from becoming a mosquito haven!
- The garden should be at least 10 feet away from the house.
- The garden should receive full or partial sunlight.
- Avoid the area over a septic system.
- The garden must include an overflow outlet that will transport excess rainfall to a proper location (not your neighbors lawn!).



Lant

How Big?

The size of your garden will depend upon 3 main factors:

- 1. The size of the drainage area.
- 2. The type of soils on the site.
- 3. The depth of the garden.

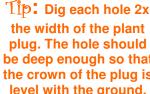
A typical residential rain garden ranges from 100 to 300 square feet. Call Cornell Cooperative Extension for assistance in calculating the dimensions of your garden.

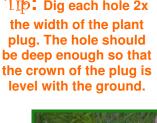


Plant Selection

Choose plants that have a variety of heights. textures, and bloom times. It is important to select plants that can tolerate both wet and dry conditions, and that are suited to the sun/ shade exposure of your garden.

Tip: Dig each hole 2x the width of the plant plug. The hole should be deep enough so that












Ready to Dig?

- · Use string to outline the shape of your garden.
- On a slope, more digging will be required on the uphill side. Use extra soil to build a berm on the downhill side.
- The bottom of the garden must be flat & level.
- · Don't' forget to make an overflow for heavy rain events!

Garden for Cleaner Water



What is stormwater runoff?

Stormwater runoff is the water that runs over and off the land during a rainstorm or snowmelt, rather than soaking in.



What's the problem?

As stormwater runs over streets, parking lots, and lawns it can pick up and carry many kinds of materials that get washed into nearby streams and lakes. This leads to stormwater pollution!



Rain gardens

capture and filter

stormwater

Where do these pollutants come from? Stormwater picks up

contaminants that come from all of us-

- **Fertilizers**
- Pesticides
- Bacteria from pet waste
- Eroded soil
- Road salt
- Grass clippings
- Litter

Just to name a few!



🖎 ain gardens are a beautiful and beneficial addition to any landscape. By capturing rain water, they help to reduce stormwater pollution and protect local streams, lakes, and rivers.



• Add beauty & interest to your yard. Contribute to cleaner water.

- Increase groundwater recharge.
- · Provide habitat for butterflies & wildlife.

Looking down from the roof, rain water can be seen entering this rain garden in the bottom left hand corner of the photo. The garden not only captures water, allowing it to soak into the ground, but also adds an element of beauty to the neighborhood.

Funding was provided by an Onondaga Lake Partnership "Mini-Grant " through EPA Region II, and USDA Cooperative State Research, Education, and Extension Service Regional Water Quality Project, Region 2. Funding for a second printing was provided by the City of Syracuse, Department of Water, and the Onondaga County Environmental Health Council.

For more information about rain gardens, or how to design and construct one for your own yard, contact:



CORNELL COOPERATIVE EXTENSION OF ONONDAGA COUNTY

220 Herald Place, 2nd Floor, Syracuse NY 13202 Phone: (315) 424-9485

Email: onondaga@cornell.edu Web: www.cce.cornell.edu/onondaga

An Introduction to







Cornell University Cooperative Extension Onondaga County

Building Strong and Vibrant New York Communities.

Cornell Cooperative Extension provides equal program and employment opportunities. Employment and program opportunities are offered to all people, regardless of race, color, national origin, gender, age or disability.